# 'disco' Meraki

## **MR28 Datasheet**

## **Entry Level Cloud Managed Wi-Fi 6 Access Point**

The Cisco Meraki MR28 is a Dual-band, 802.11ax, 2x2:2, cloud managed entry level Access Point. Designed for basic, medium-density deployments, the MR28 provides enterprise grade security and simple management.

The MR28 provides a maximum of 1.5 Gbps\* aggregate frame rate with concurrent 2.4 GHz and 5 GHz radios.

With the combination of cloud management, high performance hardware, multiple radios, and advanced software features, enterprise-grade security, the MR28 makes an outstanding platform to provide reliable Wi-Fi for small business and home office networks that want reliable and secure wireless connectivity.



## **MR28 and Meraki Cloud Management**

Management of the MR28 is performed through the Meraki cloud, with an intuitive browser-based interface that enables rapid deployment without timeconsuming training or costly certifications. Because the MR28 is self-configuring and managed over the web, it can be deployed at a remote location in a matter of minutes, even without on-site IT staff.

24x7 monitoring via the Meraki cloud delivers real-time alerts if a network encounters problems. Remote diagnostic tools enable immediate troubleshooting over the web so that distributed networks can be managed with a minimum of hassle.

The MR28's firmware is automatically kept up to date via the cloud. New features, security fixes, and enhancements are delivered seamlessly over the web. This means no manual software updates to download or missing security patches to worry about.



sales@corporatearmor.com 877.449.0458

## **Product Highlights**

- 2x2:2 MU-MIMO 802.11ax
- 1.5\* Gbps dual-radio aggregate frame rate
- · Enhanced transmit power and receive sensitivity
- Integrated enterprise security and guest access
- Application-aware traffic shaping
- Optimized for voice and video
- Self-configuring, plug-and-play deployment

## **Features**

#### Dual-radio aggregate frame rate of up to 1.5 Gbps\*

5 GHz 2x2:2 radio and 2.4 GHz 2x2:2 radio offer a combined dual-radio aggregate frame rate of 1.5 Gbps\*, with up to 1,201 Mbps in the 5 GHz band and 286 Mbps in the 2.4 GHz band. Technologies like transmit beamforming and enhanced receive sensitivity allow the MR28 to support a higher client density than typical enterprise-class access points, resulting in better performance for more clients, from each AP.

\* Refers to maximum over-the-air data frame rate capability of the radio chipset, and may exceed data rates allowed by IEEE 802.11ax operation.

#### Multi-User Multiple Input Multiple Output (MU-MIMO)

With support for features of 802.11ax, the MR28 offers MU-MIMO and UL/DL OFDMA for more efficient transmission to multiple clients. Especially suited to environments with numerous mobile devices, MU-MIMO enables multiple clients to receive data simultaneously. This increases the total network performance and improves the end-user experience.

#### Automatic cloud-based RF optimization

The MR28's sophisticated and automated RF optimization means that there is no need for the dedicated hardware and RF expertise typically required to tune a wireless network. Collected RF data is continuously fed back to the Meraki cloud. This data is then used to automatically tune the channel selection, transmit power, and client connection settings for optimal performance under even the most challenging RF conditions.

#### Integrated enterprise security and guest access

The MR28 features integrated, easy-to-use security technologies to provide secure connectivity for employees and guests alike. Advanced security features such as AES hardware-based encryption and Enterprise authentication with 802.1X and Active Directory integration provide wired-like security while still being easy to configure. One-click guest isolation provides secure, Internet-only access for visitors. PCI compliance reports check network settings against PCI requirements to simplify secure retail deployments.

#### Enterprise Mobility Management (EMM) & Mobile Device Management (MDM) integration

Meraki Systems Manager natively integrates with the MR28 to offer automatic, context-aware security. Systems Manager's self-service enrollment helps to rapidly deploy MDM without installing additional equipment, and then dynamically tie firewall and traffic shaping policies to client posture.

#### Application-aware traffic shaping

The MR28 includes an integrated layer 7 packet inspection, classification, and control engine, enabling the configuration of QoS policies based on traffic type, helping to prioritize mission-critical applications while setting limits on recreational traffic like peer-to-peer and video streaming. Policies can be implemented per network, per SSID, per user group, or per individual user for maximum flexibility and control.

#### Voice and video optimizations

Industry standard QoS features are built-in and easy to configure. Wireless MultiMedia (WMM) access categories, 802.1p, and DSCP standards all ensure important applications get prioritized correctly, not only on the MR28 but on other devices in the network. Unscheduled Automatic Power Save Delivery (U-APSD) and new Target Wait Time features in 802.11ax clients ensure minimal battery drain on wireless VoIP phones.

#### Self-configuring, self-maintaining, always up-to-date

When plugged in, the MR28 automatically connects to the Meraki cloud, downloads its configuration, and joins the appropriate network. If new firmware is required, this is retrieved by the AP and updated automatically. This ensures the network is kept up-to-date with bug fixes, security updates, and new features.

#### Advanced analytics

Drilling down into the details of network usage provides highly granular traffic analytics. Visibility into the physical world can be enhanced with journey tracking through location analytics. Visitor numbers, dwell time, repeat visit rates, and track trends can all be easily monitored in the dashboard and deeper analysis is enabled with raw data available via simple APIs.

#### Bluetooth Low Energy Beacon and scanning radio

An integrated fourth Bluetooth radio provides seamless deployment of BLE Beacon functionality and effortless visibility of Bluetooth devices.

## **Specifications**

Category	Specifications		
	2.4 GHz 802.11b/g/n/ax client access radio		
	<ul> <li>2.4 GHz Bluetooth® Low Energy (BLE 5) radio with Beacon and BLE scanning support</li> <li>5 GHz 802.11a/n/ac/ax client access radio</li> </ul>		
	Supported frequency bands (country-specific restrictions apply)		
	Supported frequency bands (country-specific restrictions apply):		
Radios	• 2.412-2.484 GHz		
	∘ 5.150-5.250 GHz (UNII-1)		
	<ul> <li>5.250-5.350 GHZ (UNII-2)</li> </ul>		
	<ul> <li>5.470-5.600, 5.660-5.725 GHz (UNII-2e)</li> </ul>		
	<ul> <li>5.725 -5.825 GHz (UNII-3)</li> </ul>		
Antenna	• Internal Antenna (5.4 dBi gain at 2.4 GHz, 6 dBi gain at 5 GHz)		
	<ul> <li>DL-OFDMA**, UL-OFDMA**, TWT support**, BSS Coloring**</li> </ul>		
	2 x 2 multiple input, multiple output (MIMO) with two spatial streams		
802.11ax, 802.11ac Wave 2	SU-MIMO, UL MU-MIMO** and DL MU-MIMO support		
and 802.11n Capabilities	Maximal ratio combining (MRC) & beamforming		
	<ul> <li>20 and 40 MHz channels (802.11n); 20, 40, and 80 MHz channels (802.11ac Wave 2); 20, 40 and 80 MHz channels (802.11ax)</li> </ul>		

	Up to 1024-QAM on both 2.4 GHz & 5 GHz bands				
	Packet aggregation				
	Power over Ethernet: 37 - 57 V (802.3af compatible)				
Power	<ul> <li>Power consumption: 15W max (802.3af). Note: actual power consumption may vary depending on the AP usage.</li> </ul>				
	Power over Ethernet injector sold separately				
	Note: Actual power consumption may vary depending on the AP usage.				
Interfaces	• 1x 10/100/1000 BASE-T Ethernet (RJ45)				
	Two security screw options (included) (10 mm long and 2.5 mm diameter and 4.7 mm head)				
Physical Security	Concealed mount plate with anti-tamper cable bay				
	Operating temperature: 32 °F to 104 °F (0 °C to 40 °C)				
Environment	Humidity: 5 to 95% non-condensing				
	Operating altitude: Up to 40,000 feet (12,192 meters)				
Reliability	Mean Time Between Failure (MTBF): 257,215hrs at +25°C operating temperature				
	• 7.95" x 4.88" x 1.02" (202 mm x 124 mm x 25.8 mm), not including deskmount feet or mount plate				
Physical Dimensions	• Weight: 9.6 oz (272 g)				
	Integrated Layer 7 firewall with mobile device policy management				
	Flexible guest access with device isolation				
	VLAN tagging (802.1q) and tunneling with IPsec VPN				
	PCI compliance reporting				
Security	<ul> <li>WEP***, WPA, WPA2-PSK, WPA2-Enterprise with 802.1X, WPA3 - Personal, WPA3 - Enterprise, WPA3 - Enhanced Open (OWE)**</li> </ul>				
	• EAP-TLS, EAP-TTLS, EAP-MSCHAPv2, EAP-SIM				
	TKIP and AES encryption				
	Enterprise Mobility Management (EMM) & Mobile Device Management (MDM) integration				

	Cisco ISE integration for Guest access and BYOD Posturing
Quality of Service	<ul> <li>Advanced Power Save (U-APSD)</li> <li>WMM Access Categories with DSCP and 802.1p support</li> <li>Layer 7 application traffic identification and shaping</li> </ul>
Mobility	<ul> <li>PMK, OKC, &amp; 802.11r for fast Layer 2 roaming</li> <li>Distributed or centralized layer 3 roaming</li> </ul>
Analytics	<ul> <li>Embedded location analytics reporting and device tracking</li> <li>Global L7 traffic analytics reporting per network, per device, &amp; per application</li> </ul>
LED Indicators	1 power/booting/firmware upgrade status
Regulatory	<ul> <li>RoHS</li> <li>For additional country-specific regulatory information, please contact Meraki sales</li> </ul>
Warranty	Lifetime hardware warranty with advanced replacement included
Ordering Information	<ul> <li>MR28-HW: Meraki MR28 Cloud Managed 802.11ax AP</li> <li>MA-INJ-6</li> <li>Note: Meraki access point license required.</li> </ul>

\*\* Software features that can be enabled via firmware updates

# **Compliance and Standards**

Category	Standards
	<ul> <li>802.11a, 802.11ac, 802.11ax, 802.11b, 802.11e, 802.11g, 802.11h, 802.11i, 802.11k, 802.11n,</li> </ul>
IEEE Standards	802.11r, and 802.11u***

	CSA and CB 60950 & 62368				
Safety Approvals	Conforms to UL 2043 (Plenum Rating)				
	Canada: FCC Part 15C, 15E, RSS-247				
	Europe: EN 300 328, EN 301 893				
	Australia/NZ: AS/NZS 4268				
Radio Approvals	Mexico: IFT, NOM-208				
	Taiwan: NCC LP0002				
	For additional country-specific regulatory information, please contact Meraki Sales				
	Canada: FCC Part 15B, ICES-003				
	• Europe: EN 301 489-1-17, EN 55032, EN 55024				
EMI Approvals (Class B)	Australia/NZ: CISPR 22				
	Japan: VCCI				
	Canada: FCC Part 2, RSS-102				
Exposure Approvals	Europe: EN 50385, EN 62311, EN 62479				
<b>.</b>	Australia/NZ: AS/NZS 2772				

\*\*\* Denotes a feature that can be enabled for required networks.

# **Context and Comparisons**

## 802.11ax, 802.11ac Wave 2 and 802.11n Capabilities

MR28	MR44	MR46	MR56
DL-OFDMA**, UL-OFDMA**, TWT support**, BSS coloring**	DL-OFDMA**, UL-OFDMA**, TWT support**, BSS coloring**	DL-OFDMA**, UL-OFDMA**, TWT support**, BSS coloring**	DL-OFDMA**, UL-OFDMA**, TWT support**, BSS coloring**
2 x 2 multiple input, multiple output (MIMO) with two spatial streams	2.4GHz: 2 x 2 multiple input, multiple output (MIMO) with two spatial streams 5GHz: 4 x 4 multiple input,	4 x 4 multiple input, multiple output (MIMO) with four spatial streams	8 x 8 multiple input, multiple output (MIMO) with eight spatial streams on 5 GHz 4 x 4 multiple input, multiple

	multiple output (MIMO) with four spatial streams		output (MIMO) with eight spatial streams on 2.4 GHz
Maximal ratio combining	Maximal ratio combining	Maximal ratio combining	Maximal ratio combining
(MRC) & beamforming	(MRC) & beamforming	(MRC) & beamforming	(MRC) & beamforming
SU-MIMO, UL MU-MIMO** and	SU-MIMO, UL MU-MIMO** and	SU-MIMO, UL MU-MIMO** and	SU-MIMO, UL MU-MIMO** and DL MU-MIMO support
DL MU-MIMO support	DL MU-MIMO support	DL MU-MIMO support	
20 and 40 MHz channels	20 and 40 MHz channels	20 and 40 MHz channels	20 and 40 MHz channels
(802.11n); 20, 40, and 80 MHz	(802.11n); 20, 40, and 80 MHz	(802.11n); 20, 40, and 80 MHz	(802.11n); 20, 40, and 80 MHz
channels (802.11ac Wave 2);	channels (802.11ac Wave 2);	channels (802.11ac Wave 2);	channels (802.11ac Wave 2);
20, 40 and 80 MHz channels	20, 40 and 80 MHz channels	20, 40 and 80 MHz channels	20, 40 and 80MHz channels
(802.11ax)	(802.11ax)	(802.11ax)	(802.11ax)
Up to 1024-QAM on both 2.4	Up to 1024-QAM on both 2.4	Up to 1024-QAM on both 2.4	Up to 1024-QAM on both 2.4
GHz & 5 GHz bands	GHz & 5 GHz bands	GHz & 5 GHz bands	GHz & 5 GHz bands
Packet aggregation	Packet aggregation	Packet aggregation	Packet aggregation

## Power

Note: Actual power consumption may vary depending on the AP usage.

MR28	MR44	MR46	MR56
Power over Ethernet: 37 - 57 V (802.af compliant)	Power over Ethernet: 42.5 - 57 V (802.3at) <b>or</b> 37 - 57 V (802.3af) - low power mode	Power over Ethernet: 42.5 - 57 V (802.3at compliant)	Power over Ethernet: 42.5 - 57 V (802.3at compliant)
Alternative: 12 V DC input	Alternative: 12 V DC input	Alternative: 12 V DC input	Alternative: 12 V DC input
Power consumption: 15W max (802.3af)	Power consumption: 30W max (802.3at) <b>or</b> 15W max (802.3af) - low power mode **	Power consumption: 30W max (802.3at <b>required</b> )	Power consumption: 30W max (802.3at <b>required</b> )
Power over Ethernet injector and DC adapter sold separately	Power over Ethernet injector and DC adapter sold separately	Power over Ethernet injector and DC adapter sold separately	Power over Ethernet injector and DC adapter sold separately

## Interfaces

MR28	MR44	MR46	MR56
1x 10/100/1000 BASE-T	1x 100/1000/2.5G BASE-T	1x 100/1000/2.5G BASE-T	1x 100/1000/2.5G/5G BASE-T
Ethernet (RJ45)	Ethernet (RJ45)	Ethernet (RJ45)	Ethernet (RJ45)
1x DC power connector (5.5			
mm x 2.5 mm, center positive)			

# **Physical Dimensions**

MR28	MR44	MR46	MR56
7.95" x 4.88" x 1.02" (202 mm x 124 mm x 25.8 mm), not including deskmount feet or mount plate	12.05" × 5.06" × 1.74" (30.6 cm × 12.84 cm × 4.43 cm), not including desk mount feet or mount plate	12.05" x 5.06" x 1.74" (30.6 cm x 12.84 cm x 4.43 cm), not including desk mount feet or mount plate	12.83" x 5.54" x 1.76" (32.6 cm x 14.079 cm x 4.47 cm), not including desk mount feet or mount plate
Weight: 9.6 oz (272 g)	Weight: 26.07 oz (739 g)	Weight: 28.22 oz (800 g)	Weight: 35.27 oz (1 kg)

# **RF Performance Table**

## 2.4 GHz

Operating Band	Operating Mode	Data Rate	TX Power (conducted)	RX Sensitivity
2.4 GHz 8	802.11b	1 Mb/s	20	-100
		2 Mb/s	20	-90
		5.5 Mb/s	20	-90
		11 Mb/s	20	-90

		6 Mb/s	19	-94
		9 Mb/s	19	-93
		12 Mb/s	19	-91
2.4 GHz	802.11g	18 Mb/s	19	-89
2.1 0.12		24 Mb/s	16	-86
		36 Mb/s	16	-82
		48 Mb/s	16	-78
		54 Mb/s	16	-77
	802.11n (HT20)	MCS0	18.5	-95
		MCS1	18.5	-92
		MCS2	18.5	-90
2.4 GHz		MCS3	18.5	-87
2.1 0.12		MCS4	18.5	-83
		MCS5	14.5	-79
		MCS6	14.5	-78
		MCS7	14.5	-76
2.4 GHz		MCS0	18.5	-95
	802.11ac (VHT20)	MCS1	18.5	-92
		MCS2	18.5	-90

		MCS3	18.5	-87
		MCS4	18.5	-83
		MCS5	14.5	-79
		MCS6	14.5	-78
		MCS7	14.5	-77
		MCS8	14	-72
		MCS0	19	-93
		MCS1	19	-90
		MCS2	19	-88
		MCS3	19	-85
		MCS4	19	-81
2.4 GHz	802.11ax (HE20)	MCS5	14.5	-77
2.4 012		MCS6	14.5	-76
		MCS7	14.5	-75
		MCS8	14	-70
		MCS9	14	-68
		MCS10	13.5	-65
		MCS11	13.5	-63

## 5 GHz

Operating Band	Operating Mode	Data Rate	TX Power (conducted)	RX Sensitivity
5 GHz	Hz 802.11a	6 Mb/s	17.5	-92
		9 Mb/s	17.5	-91
		12 Mb/s	17.5	-89
		18 Mb/s	17.5	-87
		24 Mb/s	15	-83
		36 Mb/s	15	-80
		48 Mb/s	15	-76
	802.11n (HT20)	54 Mb/s	15	-76
		MCS0	17.5	-93
5 GHz		MCS1	17.5	-90
		MCS2	17.5	-88
		MCS3	17.5	-85
		MCS4	17.5	-81
		MCS5	13.5	-77
		MCS6	13.5	-76
		MCS7	13.5	-75
5 GHz	802.11n (HT40)	MCS0	17.5	-91

		MCS1	17.5	-88
		MCS2	17.5	-86
		MCS3	17.5	-83
		MCS4	17.5	-79
		MCS5	13.5	-75
		MCS6	13.5	-74
		MCS7	13.5	-73
		MCS0	17.5	-94
5.011		MCS1	17.5	-91
5 GHz		MCS2	17.5	-89
		MCS3	17.5	-83 -79 -75 -74 -73 -94 -91 -89 -86 -82 -78 -82 -78 -77 -76 -77 -76 -70 -91 -88
	802.11ac (VHT20)	MCS4	17.5	-82
		MCS5	13.5	-78
		MCS6	13.5	-77
		MCS7	13.5	-76
		MCS8	13.5	-70
5 GHz		MCS0	17.5	-91
	802.11ac (VHT40)	MCS1	17.5	-88
		MCS2	17.5	-86

		MCS3	17.5	-83
		MCS4	17.5	-79
		MCS5	13.5	-75
		MCS6	13.5	-74
		MCS7	13.5	-73
		MCS8	13.5	-68
		MCS9	13.5	-67
		MCS0	17.5	-88
		MCS1	17.5	-85
5 GHz		MCS2	17.5	-83
		MCS3	17.5	-80
	802.11ac (VHT80)	MCS4	17.5	-76
		MCS5	13.5	-72
		MCS6	13.5	-71
		MCS7	13.5	-70
		MCS8	13.5	-65
5 GHz		MCS9	13.5	-64
	802.11ax (HE20)	MCS0	17.5	-93
			MCS1	17.5

Μ	ICS2	17.5	-88
Μ	ICS3	17.5	-85
Μ	ICS4	17.5	-81
Μ	ICS5	13.5	-77
Μ	ICS6	13.5	-76
Μ	ICS7	13.5	-75
Μ	ICS8	13.5	-70
Μ	ICS9	13.5	-68
Μ	ICS10	12	-65
Μ	ICS11	12	-60
Μ	ICS0	17	-91
Μ	ICS1	17	-88
Μ	ICS2	17	-86
Μ	ICS3	17	-83
Μ	ICS4	17	-79
Μ	ICS5	13.5	-75
Μ	ICS6	13.5	-74
Μ	ICS7	13.5	-73
Μ	ICS8	13.5	-68

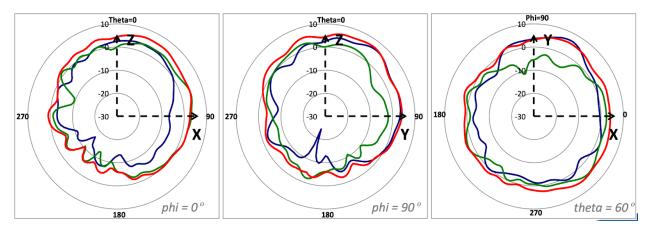
5 GHz

802.11ax (HE40)

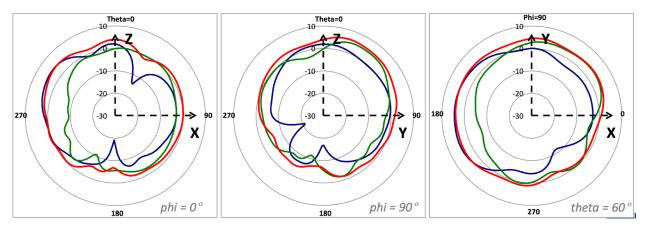
		MCS9	13.5	-66
		MCS10	12	-63
		MCS11	12	-62
		MCS0	17	-88
		MCS1	17	-85
5 GHz		MCS2	17	-83
		MCS3	17	-80
		MCS4	17	-76
	802.11ax (HE80)	MCS5	13.5	-72
		MCS6	13.5	-71
		MCS7	13.5	-70
		MCS8	13.5	-65
		MCS9	13.5	-63
		MCS10	12	-60
		MCS11	12	-59

# Signal Coverage Patterns

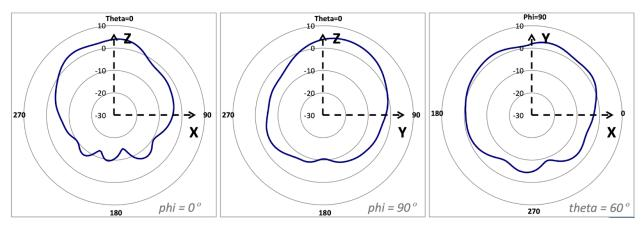
5 GHz - Wireless



2.4 GHz - Wireless



BLE



# **Installation Guide**

For instructions on how to install and configure MR28 access points please refer to the MR28 Installation Guide.