## RUCKUS<sup>®</sup> R760

Indoor Wi-Fi 6E 4x4:4 Access Point with 8.35 Gbps Data Rate



DATA SHEET



## Benefits

#### Industry Leading Performance

Based on the latest Wi-Fi 6E standard it takes advantage of the 6 GHz band via three dedicated radios. Improve device performance, by enabling more simultaneous device connections with built-in 12 spatial streams (4x4:4 in 6GHz, 4x4:4 in 5GHz, 4x4:4 in 2.4GHz) MU-MIMO and OFDMA technology for a combined data rate of 8.35 Gbps.

### Ultra-High Density

Provides exceptional end-user experience within stadiums, large public venues, convention centers and school auditoriums with the RUCKUS<sup>®</sup> Ultra-High-Density Technology Suite.

#### **Converged Access Point**

Eliminate siloed wireless networks with a unified platform that augments Wi-Fi with an onboard BLE/ Zigbee radio with the option to integrate other wireless technologies via the USB port.

### Multigigabit access speeds

Optimized multi-gigabit Wi-Fi performance delivered using a built-in 10GbE/5GbE/2.5GbE Ethernet port to connect to multi-gigabit switches and eliminate backhaul capacity bottlenecks.

### Multiple management options

Manage the R760 with cloud<sup>1</sup>, on premise physical/ virtual appliances and control auto-provisioning for faster deployment and seamless firmware upgrades

### **Enhanced Security**

Enhanced securityThe latest Wi-Fi security standard with WPA3 and receive enhanced protection from man-in-the-middle attacks in the most secure way.

### Better Mesh Networking

Minimize complexity by reducing expensive cabling with SmartMesh that dynamically creates self-forming, self-healing mesh networks.

### More Than Wi-Fi

Support services beyond Wi-Fi with <u>RUCKUS loT Suite</u>, Ruckus Analytics, <u>Cloudpath</u><sup>\*</sup> security and onboarding software, and <u>SPoT</u> Wi-Fi locationing engine. The RUCKUS R760 brings RUCKUS patented Wi-Fi optimization technology suite to the 6GHz band for organizations needing increased capacity and wider channels. The R760 takes advantage of the 6 GHz band via three dedicated radios. It is based on the latest Wi-Fi 6E standard, bridging the performance gap from 'gigabit' Wi-Fi to 'multi-gigabit' Wi-Fi in support of the insatiable demand for better and faster Wi-Fi. For organizations that will need more wireless capacity to grow.

The RUCKUS R760 is our highest capacity tri-band, tri-concurrent Wi-Fi 6E access point (AP) that supports 12 spatial streams (4x4:4 in 6GHz, 4x4:4 in 5GHz, 4x4:4 in 2.4GHz). The R760, with OFDMA, TWT and MU-MIMO capabilities, efficiently manages up to 1,536 client connections with increased capacity, improved coverage and performance in ultra-high dense environments. Furthermore, a 10 Gbps multi-gigabit Ethernet port mitigates backhaul capacity bottlenecks.

Additionally, the R760 has IoT onboard Zigbee/BLE and supports wireless standards beyond Wi-Fi in combination with the RUCKUS IoT Suite.

The R760 addresses the increasing client demands in transit hubs, auditoriums, stadiums, conference centers, and other highly trafficked indoor spaces. It is the perfect choice for data-intensive streaming multimedia applications like 4K video transmissions, while supporting latency sensitive voice and data applications with stringent quality-of-service requirements.

The R760 when paired with the RUCKUS Ultra-High-Density Technology Suite found only in the RUCKUS Wi-Fi portfolio, dramatically improves network performance through a combination of patented wireless innovations and learning algorithms that includes:

- · Airtime Decongestion: Increases average network throughput in heavily congested environments
- Transient Client Management: Reduces interference traffic from unconnected Wi-Fi devices
- BeamFlex<sup>®</sup> Antennas: Extended coverage and optimized throughput with patented multidirectional antennas and radio patterns


Whether you're deploying ten or ten thousand APs, the R760 is also easy to manage through our collection of on-premises or cloud-based management options<sup>1</sup>.

<sup>1</sup> With future software release.



sales@corporatearmor.com 877.449.0458

Indoor Wi-Fi 6E 4x4:4 Access Point with 8.35 Gbps Data Rate



## Indoor Wi-Fi 6E 4x4:4 Access Point with 8.35 Gbps Data Rate

## Access Point Antenna Pattern

RUCKUS' BeamFlex+ adaptive antennas allow the R760 AP to dynamically choose among a host of antenna patterns (over 4,000 possible combinations) in real-time to establish the best possible connection with every device. This leads to:

- Better Wi-Fi coverage
- Reduced RF interference

Traditional omni-directional antennas, found in generic access points, oversaturate the environment by needlessly radiating RF signals in all directions. In contrast, the RUCKUS BeamFlex+ adaptive antenna directs the radio signals per-device on a packet by-packet basis to optimize Wi-Fi coverage and capacity in real-time to support high device density environments. BeamFlex+ operates without the need for device feedback and hence can benefit even devices using legacy standards. Figure 1. Example of BeamFlex+ pattern

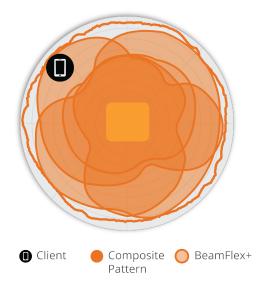


Figure 2. R760 2.4GHz Azimuth Antenna Patterns



Figure 5. R760 2.4GHz Elevation Antenna Patterns

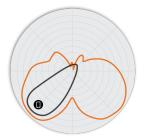




Figure 3. R760 5GHz Azimuth Antenna Patterns

Figure 6. R760 5GHz Elevation Antenna Patterns

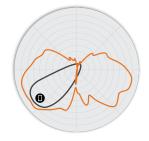
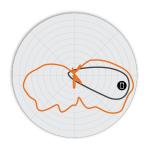


Figure 4. R760 6GHz Azimuth Antenna Patterns



Figure 7. R760 6GHz Elevation Antenna Patterns



Note: The outer trace represents the composite RF footprint of all possible BeamFlex+ antenna patterns, while the inner trace represents one BeamFlex+ antenna pattern within the composite outer trace.

Indoor Wi-Fi 6E 4x4:4 Access Point with 8.35 Gbps Data Rate

| WI-FI                    |  |
|--------------------------|--|
| Wi-Fi Standards          | • IEEE 802/11a/b/g/n/ac/ax   |
| Supported Rates          | <ul> <li>802.11ax: 4 to 4804 Mbps</li> <li>802.11ac: 6.5 to 1732 Mbps</li> <li>802.11n: 6.5 to 600 Mbps</li> <li>802.11a/g: 6 to 54 Mbps</li> <li>802.11b: 1 to 11 Mbps</li> </ul> |
| Supported Channels       | <ul> <li>2.4GHz: 1-13</li> <li>5GHz: 36-64, 100-144, 149-165</li> <li>6GHz: 1-233</li> </ul>   |
| МІМО                     | <ul> <li>4x4 SU-MIMO</li> <li>4x4 MU-MIMO</li> </ul>   |
| Radio Chains and Streams | • 4x4:4 (2.4/5/6GHz)   |
| Channelization           | • 20, 40, 80, 160/80+80MHz   |
| Security                 | <ul> <li>WPA-PSK, WPA2 AES, WPA3 SAE, WPA3 Enterprise, 802.11w,<br/>Dynamic PSK (DPSK), OWE</li> <li>WIPS/WIDS</li> </ul>  |
| Other Wi-Fi Features     | <ul> <li>WMM, Power Save, Tx Beamforming, LDPC, STBC,<br/>802.11r/k/v</li> <li>MBO</li> <li>Hotspot 2.0</li> <li>Captive Portal</li> <li>WISPr</li> </ul>                          |

| RF   |  |  |  |  |
|--|--|--|--|--|
| Antenna Type   | <ul> <li>BeamFlex+ adaptive antennas with polarization diversity</li> <li>Adaptive antenna that provides 4,000+ unique antenna<br/>patterns per band</li> </ul>  |  |  |  |
| Antenna Gain (max)                                       | • Up to 4dBi   |  |  |  |
| Peak Transmit Power (Tx port/<br>chain + Combining gain) | <ul> <li>2.4GHz: 22dBm</li> <li>5GHz: 22dBm</li> <li>6GHz: 22dBm (subject to compliance limitations)</li> </ul>  |  |  |  |
| Frequency Bands  | <ul> <li>ISM (2.4-2.484GHz)</li> <li>U-NII-1 (5.15-5.25GHz)</li> <li>U-NII-2A (5.25-5.35GHz)</li> <li>U-NII-2C (5.47-5.725GHz)</li> <li>U-NII-3 (5.725-5.85GHz)</li> <li>U-NII-5 (5.925-6.425GHz)</li> <li>U-NII-6 (6.425-6.525GHz)</li> <li>U-NII-7 (6.525-6.875GHz)</li> <li>U-NII-8 (6.875-7.125GHz)</li> </ul> |  |  |  |

| 2.4GHZ RE | 2.4GHZ RECEIVE SENSITIVITY (dBm) |      |       |      |      |      |       |
|-----------|----------------------------------|------|-------|------|------|------|-------|
| НТ        | 20                               | нт   | 40    | VH   | T20  | VH   | T40   |
| MCS0      | MCS7                             | MCS0 | MCS7  | MCS0 | MCS7 | MCS0 | MCS7  |
| -98       | -80                              | -95  | -77   | -98  | -80  | -95  | -77   |
|           | HE 20                            |      |       |      | HE   | 40   |       |
| MCS0      | MCS7                             | MCS9 | MCS11 | MCS0 | MCS7 | MCS9 | MCS11 |
| -98       | -80                              | -75  | -69   | -95  | -77  | -72  | -66   |

| 5GHZ P      | 5GHZ RECEIVE SENSITIVITY (dBm) |      |       |      |      |      |       |      |      |      |       |
|-------------|--------------------------------|------|-------|------|------|------|-------|------|------|------|-------|
| VHT20 VHT40 |                                |      |       |      | VH   | T80  |       |      |      |      |       |
| MCS0        | MCS7                           | MCS8 | MCS9  | MCS0 | MCS7 | MCS8 | MCS9  | MCS0 | MCS7 | MCS8 | MCS9  |
| -96         | -79                            | -75  | -73   | -93  | -76  | -72  | -70   | -90  | -73  | -69  | -67   |
| HE20        |                                |      |       |      | HE   | 40   |       |      | HE   | 80   |       |
| MCS0        | MCS7                           | MCS9 | MCS11 | MCS0 | MCS7 | MCS9 | MCS11 | MCS0 | MCS7 | MCS9 | MCS11 |
| -96         | -79                            | -73  | -68   | -93  | -76  | -70  | -65   | -90  | -73  | -67  | -63   |

| 6GHZ RECE | 6GHZ RECEIVE SENSITIVITY (dBm) |      |       |      |      |      |       |
|-----------|--------------------------------|------|-------|------|------|------|-------|
|           | HE20                           |      |       |      | HE   | :40  |       |
| MCS0      | MCS7                           | MCS9 | MCS11 | MCS0 | MCS7 | MCS9 | MCS11 |
| -97       | -80                            | -74  | -69   | -94  | -77  | -71  | -66   |
|           | HE80                           |      |       |      | HE   | 160  |       |
| MCS0      | MCS7                           | MCS9 | MCS11 | MCS0 | MCS7 | MCS9 | MCS11 |
| -91       | -74                            | -68  | -62   | -88  | -71  | -65  | -59   |

| 2.4GHZ TX POWER TARGET (PER CHAIN) |            |  |  |  |
|------------------------------------|------------|--|--|--|
| Rate                               | Pout (dBm) |  |  |  |
| MCS0 HT20                          | 22         |  |  |  |
| MCS7 HT20                          | 17         |  |  |  |
| MCS8 VHT20                         | 16.5       |  |  |  |
| MCS9 VHT40                         | 16         |  |  |  |
| MCS11 HE40                         | 14         |  |  |  |

| 5GHZ TX POWER TARGET (PER CHAIN) |            |  |  |  |
|----------------------------------|------------|--|--|--|
| Rate                             | Pout (dBm) |  |  |  |
| MCS0, VHT20                      | 22         |  |  |  |
| MCS7, VHT40, VHT80               | 18         |  |  |  |
| MCS9, VHT40, VHT80               | 16         |  |  |  |
| MCS11, HE20, HE40, HE80          | 13         |  |  |  |

| 6GHZ TX POWER TARGET (PER CHAIN) |            |  |  |
|----------------------------------|------------|--|--|
| Rate                             | Pout (dBm) |  |  |
| MCS0, HE160                      | 15.5       |  |  |
| MCS7, HE160                      | 15.5       |  |  |
| MCS9, HE160                      | 15.5       |  |  |
| MCS11, HE160                     | 13         |  |  |

## Indoor Wi-Fi 6E 4x4:4 Access Point with 8.35 Gbps Data Rate

| POWER CONSU           | POWER CONSUMPTION    |   |   |  |  |  |
|-----------------------|----------------------|---|---|--|--|--|
| Mode                  | Power<br>Consumption | System Configuration  | Wi-Fi Radios  |  |  |  |
| DC Power              | 38.3W                | <ul> <li>10Gbps Ethernet Enabled</li> <li>1Gbps Ethernet Enabled</li> <li>USB Enabled (3W)</li> <li>Zigbee/BLE Enabled</li> </ul>             | 2.4GHz (4x4) Tx 22dBm<br>5GHz (4x4) Tx 22dBm <sup>2</sup><br>5GHz / 6GHz (4x4) Tx 22dBm |  |  |  |
| 802.3bt5<br>PoH, uPoE | 36.08W <sup>2</sup>  | <ul> <li>10Gbps Ethernet Enabled</li> <li>1Gbps Ethernet Enabled</li> <li>USB Enabled (3W)<sup>2</sup></li> <li>Zigbee/BLE Enabled</li> </ul> | 2.4GHz (4x4) Tx 22dBm<br>5GHz (4x4) Tx 22dBm <sup>2</sup><br>5GHz / 6Ghz (4x4) Tx 22dBm |  |  |  |
| 802.3at<br>2-5-6 Mode | 25.5W                | <ul> <li>10Gbps Ethernet Enabled</li> <li>1Gbps Ethernet Disabled</li> <li>USB Disabled (3W)</li> <li>Zigbee/BLE Disabled</li> </ul>          | 2.4GHz (4x4) Tx 13dBm<br>5GHz (4x4) Tx 14dBm<br>6Ghz (4x4) TX 14dBm                     |  |  |  |
| 802.3at<br>2-5-5 Mode | 25.5W                | <ul> <li>10Gbps Ethernet Enabled</li> <li>1Gbps Ethernet Disabled</li> <li>USB Disabled (3W)</li> <li>Zigbee/BLE Disabled</li> </ul>          | 2.4GHz (4x4) Tx 15dBm<br>5GHz (4x4) Tx 16dBm<br>5GHz (4x4) Tx 15dBm                     |  |  |  |

| isabled (3W)                             | 5GHZ (4X4) IX 14dBm   |     |                     | • | Rate Limiti |
|--|-----------------------|-----|---------------------|---|-------------|
| e/BLE Disabled                           | 6Ghz (4x4) TX 14dBm   |     | loT                 | • | Onboard     |
| os Ethernet Enabled<br>Ethernet Disabled | 2.4GHz (4x4) Tx 15dBm |     |                     |   |             |
| isabled (3W)                             | 5GHz (4x4) Tx 16dBm   |     | PHYSICAL INTERFACES |   |             |
| e/BLE Disabled                           | 5Ghz (4x4) Tx 15dBm   |     |                     | ٠ | One 10Gbp   |
|  |                       |     | Ethernet            | • | Power over  |
|  |                       |     |                     | • | LLDP        |
| 4440.54                                  |                       |     | USB                 | ٠ | 1 USB 2.0 p |
| z: 1148 Mbps                             |                       | i i |                     |   |             |

| NETWORKING                  |   |
|-----------------------------|---|
| Controller Platform Support | <ul><li>SmartZone</li><li>Standalone</li><li>Cloud (Future support)</li></ul>   |
| IP                          | • IPv4, IPv6, dual-stack  |
| VLAN                        | <ul> <li>802.1Q (1 per BSSID or dynamic per user based on RADIUS)</li> <li>VLAN Pooling</li> <li>Port-based</li> </ul>                      |
| 802.1x                      | Authenticator & Supplicant  |
| Tunnel                      | L2TP, GRE, Soft-GRE   |
| Policy Management Tools     | <ul> <li>Application Recognition and Control</li> <li>Access Control Lists</li> <li>Device Fingerprinting</li> <li>Rate Limiting</li> </ul> |
| IoT                         | Onboard   |

| PHYSICAL INTERFACES |   |
|---------------------|---|
|                     | One 10Gbps Ethernet port and one 1Gbps Ethernet port      |
| Ethernet            | Power over Ethernet (802.3at/bt) with Category 6/6a cable |
|                     | • LLDP  |
| USB                 | • 1 USB 2.0 port, Type A                                  |

| PHYSICAL CHARACTERISTICS |  |
|--------------------------|--|
| Physical Size            | <ul> <li>27.2cm (L), 24.3cm (W), 5.9cm (H)</li> <li>10.7in (L) x 9.6in (W) x 2.3in (H)</li> </ul>                      |
| Weight                   | <ul><li>1.79kg</li><li>3.95lbs</li></ul>   |
| Mounting                 | <ul><li>Wall, acoustic ceiling, desk</li><li>Secure bracket (sold separately)</li></ul>                                |
| Physical Security        | <ul> <li>Hidden latching mechanism</li> <li>Safety Cable</li> <li>Bracket (902-0120-0000) (sold separately)</li> </ul> |
| Operating Temperature    | • -10°C (14°F) to 50°C (122°F)   |
| Operating Humidity       | • Up to 95%, non-condensing  |

| CERTIFICATIONS AND COMPLIANCE     |   |
|-----------------------------------|---|
| Wi-Fi Alliance <sup>3</sup>       | <ul> <li>Wi-Fi CERTIFIED<sup>™</sup> a, b, g, n, ac, 6, 6E</li> <li>Passpoint<sup>®</sup> R3, Vantage R2</li> </ul>   |
| Standards Compliance <sup>4</sup> | <ul> <li>IEC/EN/UL 60950-1 Safety</li> <li>IEC/EN/UL 62368-1 Safety</li> <li>EN 60601-1-2 Medical</li> <li>EN 61000-4-2/3/5 Immunity</li> <li>EN 50121-1 Railway EMC</li> <li>EN 50121-4 Railway Immunity</li> <li>IEC 61373 Railway Shock &amp; Vibration</li> <li>UL 2043 Plenum</li> <li>EN 62311 Human Safety/RF Exposure</li> <li>WEEE &amp; RoHS</li> <li>ISTA 2A Transportation</li> </ul> |

| PERFORMANCE AND CAPACITY |   |
|--------------------------|---|
| Peak PHY Rates           | <ul> <li>2.4GHz: 1148 Mbps</li> <li>5GHz: 2400 Mbps</li> <li>6GHz: 4800 Mbps</li> </ul> |
| Client Capacity          | • Up to 1536 clients per AP   |
| SSID                     | • Up to 36 per AP   |
|                          |   |

| RUCKUS RADIO MANAGEMENT   |   |
|---------------------------|---|
| Antenna Optimization      | <ul> <li>BeamFlex+</li> <li>Polarization Diversity with Maximal Ratio Combining (PD-MRC)</li> </ul>   |
| Wi-Fi Channel Management  | <ul><li>ChannelFly 2.0</li><li>Background Scan Based</li></ul>  |
| Client Density Management | <ul> <li>Adaptive Band Balancing</li> <li>Client Load Balancing</li> <li>Airtime Fairness</li> <li>Airtime-based WLAN Prioritization</li> </ul> |
| Quality of Service        | <ul> <li>SmartCast<sup>2</sup></li> <li>QoS-based scheduling</li> <li>Directed Multicast</li> <li>L2/L3/L4 ACLs</li> </ul>                      |
| Mobility                  | • SmartRoam   |
| Diagnostic Tools          | <ul><li>Spectrum Analysis</li><li>SpeedFlex</li></ul>   |

## <sup>2</sup> To be available in subsequent release.

 $^{3}$  For complete list of WFA certifications, please see Wi-Fi Alliance website.

<sup>4</sup> For current certification status, please see price list.

Indoor Wi-Fi 6E 4x4:4 Access Point with 8.35 Gbps Data Rate

| SOFTWARE AND SERVICES   |                  |
|-------------------------|------------------|
| Location Based Services | • SPoT           |
| Network Analytics       | RUCKUS Analytics |
| Security and Policy     | Cloudpath        |

| ORDERING INFORMATION |   |
|----------------------|---|
| 901-R760-XX00        | 802.11ax Tri-Radio (6GHz/5GHz/2.4GHz 4x4:4) Indoor AP, with<br>support for Concurrent Tri-Band operation in 6GHz, 5GHz and<br>2.4GHz bands. (1x) 10Gbps PoE In port, (1x) 1 GbE port, USB 2.0,<br>BeamFlex+, onboard IOT, PoE support. Includes adjustable<br>acoustic drop ceiling bracket. Does not include power adapter<br>or PoE injector. Includes Limited Lifetime Warranty. |

See RUCKUS price list for country-specific ordering information.

Warranty: Sold with a limited lifetime warranty.

For details see: http://support.ruckuswireless.com/warranty.

| OPTIONAL ACCESSORIES |  |
|----------------------|--|
| 902-1180-XX00        | • Multigigabit PoE injector (2.5/5/10)-BaseT PoE port, 60W         |
| 902-0120-0000        | Spare, Accessory Mounting Bracket                                  |
| 902-2171-XX00        | Universal Power Adapter, 48V/50W (115/230VAC), with     Power Cord |

PLEASE NOTE: When ordering Indoor APs, you must specify the destination region by indicating -US, -WW, or -Z2 instead of XX. When ordering POE injectors or power supplies, you must specify the destination region by indicating -US, -EU, -AU, -BR, -CN, -IN, -JP, -KR, -SA, -UK, or -UN instead of -XX. For access points, -Z2 applies to the following countries: Algeria, Egypt, Israel, Morocco, Tunisia, and Vietnam.

## About RUCKUS Networks

RUCKUS Networks builds and delivers purpose-driven networks that perform in the demanding environments of the industries we serve. Together with our network of trusted go-to-market partners, we empower our customers to deliver exceptional experiences to the guests, students, residents, citizens and employees who count on them.

#### www.ruckusnetworks.com

Visit our website or contact your local RUCKUS representative for more information.

#### © 2022 CommScope, Inc. All rights reserved.

All trademarks identified by  $^{m}$  or  $^{*}$  are trademarks or registered trademarks in the US and may be registered in other countries. All product names, trademarks and registered trademarks are property of their respective owners. This document is for planning purposes only and is not intended to modify or supplement any specifications or warranties relating to CommScope products or services.

