### Indoor Wi-Fi 6 (802.11ax) Access Point for Ultra-Dense Environments





### **Benefits**

#### Connect more devices simultaneously

Improve device performance, by enabling more simultaneous device connections with built-in 8 spatial streams (4x4:4 in 5GHz, 4x4:4 in 2.4GHz), MU-MIMO and OFDMA technology.

### High density performance

Provides exceptional end-user experience within large meeting halls, general enterprise spaces, and large classrooms with the RUCKUS Ultra-High-Density Technology Suite.

#### **Converged Access Point**

Allows customers to eliminate siloed networks and unify WiFi and non-WiFi wireless technologies into one single network by using built-in BLE and Zigbee, and also expanding to any future wireless technologies through the USB port.

### Multigigabit access speeds

Optimized multi-gigabit Wi-Fi performance delivered using the built-in 2.5GbE port to connect to multigigabit switches.

#### Multiple management options

Manage the R750 with on premise physical/ virtual appliances and control auto-provisioning for faster deployment and seamless firmware upgrades.

### **Enhanced Security**

Enhanced securityThe latest Wi-Fi security standard with WPA3 and receive enhanced protection from man-in-the-middle attacks in the most secure way.

### More Than Wi-Fi

Support services beyond Wi-Fi with RUCKUS IoT Suite, Cloudpath\* security and onboarding software, SPoT Wi-Fi locationing engine, and SCI network analytics. The RUCKUS® R750 is based on the latest Wi-Fi 6 standard and bridges the performance gap from 'gigabit' Wi-Fi to 'multi-gigabit' Wi-Fi in support of the insatiable demand for better and faster Wi-Fi. The R750 is the first Wi-Fi 6 AP to be certified by Wi-Fi Alliance as Wi-Fi CERTIFIED 6. As part of the Wi-Fi Alliance testbed, the R750 validates other devices for Wi-Fi CERTIFIED 6 interoperability.

The RUCKUS R750 is our high-end dual-band, dual-concurrent Wi-Fi 6 AP that supports 8 spatial streams (4x4:4 in 5GHz, 4x4:4 in 2.4GHz). The R750, with OFDMA and MU-MIMO capabilities, efficiently manages up to 1024 client connections with increased capacity, improved coverage and performance in ultra-high dense environments.

The R750, with OFDMA, TWT and MU-MIMO capabilities, efficiently manages up to 1024 client connections with increased capacity, improved coverage and performance in ultra-dense environments. Furthermore, multi-gigabit Ethernet ensures the backhaul is not a bottleneck for full use of available Wi-Fi capacity.

Also, wireless requirements within enterprises are expanding beyond Wi-Fi with BLE, Zigbee and many other non-Wi-Fi wireless technologies. Enterprises need a unified platform to eliminate network silos. The RUCKUS AP portfolio is equipped to solve these challenges through wireless convergence.

The R750 has built-in IoT radios with onboard BLE and Zigbee capabilities. In addition, the R750 is a converged access point that allows customers to seamlessly integrate any new wireless technologies with our USB port.

The R750 addresses the increasing client demands in transit hubs, auditoriums, conference centers, and other high traffic indoor spaces. It is the perfect choice for data-intensive streaming multimedia applications like 4K video transmissions, while supporting latency sensitive voice and data applications with stringent quality-of-service requirements. The R750 is also easy to manage through RUCKUS physical and virtual cloud management options.

The R750 when paired with the RUCKUS Ultra-High-Density Technology Suite found only in the RUCKUS Wi-Fi portfolio, dramatically improves network performancethrough a combination of patented wireless innovations and learning algorithmsthat includes:

- · Airtime Decongestion: Increases average network throughput in heavily congested environments
- Transient Client management: Reduces interference traffic from unconnected Wi-Fi devices
- BeamFlex® + Antennas: Extended coverage and optimized throughput with patented multidirectional antennas and radio patterns

Whether you are deploying ten or ten thousand APs, the R750 is also easy to manage through RUCKUS' physical and virtual management options.



Indoor Wi-Fi 6 (802.11ax) Access Point for Ultra-Dense Environments





Indoor Wi-Fi 6 (802.11ax) Access Point for Ultra-Dense Environments

### Access Point Antenna Pattern

RUCKUS' BeamFlex+ adaptive antennas allow the R750 AP to dynamically choose among a host of antenna patterns (over 4,000 possible combinations) in real-time to establish the best possible connection with every device. This leads to:

- · Better Wi-Fi coverage
- · Reduced RF interference

Traditional omni-directional antennas, found in generic access points, oversaturate the environment by needlessly radiating RF signals in all directions. In contrast, the RUCKUS BeamFlex+ adaptive antenna directs the radio signals per-device on a packet by-packet basis to optimize Wi-Fi coverage and capacity in real-time to support high device density environments. BeamFlex+ operates without the need for device feedback and hence can benefit even devices using legacy standards.

Figure 1. Example of BeamFlex+ pattern

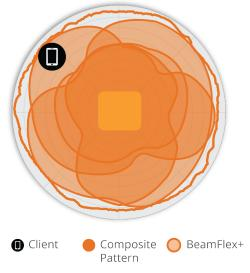


Figure 2. R750 2.4GHz AzimuthAntenna Patterns



Figure 3. R750 5GHz AzimuthAntenna Patterns



Figure 4. R750 2.4GHz Elevation Antenna Patterns

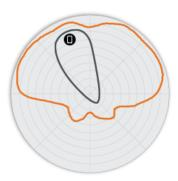
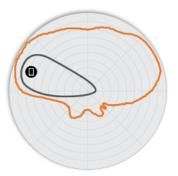


Figure 5. R750 5GHz Elevation Antenna Patterns



Note: The outer trace represents the composite RF footprint of all possible BeamFlex+ antenna patterns, while the inner trace represents one BeamFlex+ antenna pattern within the composite outer trace.

### Indoor Wi-Fi 6 (802.11ax) Access Point for Ultra-Dense Environments

WI-FI	
Wi-Fi Standards	IEEE 802/11a/b/g/n/ac/ax
Supported Rates	<ul> <li>802.11ax: 4 to 2400 Mbps</li> <li>802.11ac: 6.5 to 1732 Mbps</li> <li>802.11n: 6.5 to 600 Mbps</li> <li>802.11a/g: 6 to 54 Mbps</li> <li>802.11b: 1 to 11 Mbps</li> </ul>
Supported Channels	• 2.4GHz: 1-13 • 5GHz: 36-64, 100-144, 149-165
МІМО	4x4 SU-MIMO     4x4 MU-MIMO
Spatial Streams	4 for both SU-MIMO & MU-MIMO
Radio Chains and Streams	• 4x4:4
Channelization	• 20, 40, 80, 160/80+80MHz
Security	WPA-PSK, WPA-TKIP, WPA2 AES, WPA3, 802.11i, Dynamic PSK, OWE     WIPS/WIDS
Other Wi-Fi Features	WMM, Power Save, Tx Beamforming, LDPC, STBC, 802.11r/k/v Hotspot Hotspot 2.0 Captive Portal WISPr

RF	
Antenna Type	BeamFlex+ adaptive antennas with polarization diversity     Adaptive antenna that provides 4,000+ unique antenna patterns per band
Antenna Gain (max)	• Up to 3dBi
Peak Transmit Power (Tx port/ chain + Combining gain)	2.4GHz: 26dBm     5GHz: 28 dBm
Frequency Bands	<ul> <li>ISM (2.4-2.484GHz)</li> <li>U-NII-1 (5.15-5.25GHz)</li> <li>U-NII-2A (5.25-5.35GHz)</li> <li>U-NII-2C (5.47-5.725GHz)</li> <li>U-NII-3 (5.725-5.85GHz)</li> </ul>

2.4GHZ RECEIVE SENSITIVITY (dBm)							
HT20 HT40 VHT20 V					VH	T40	
MCS0	MCS7	MCS0	MCS7	MCS0	MCS7	MCS0	MCS7
-96	-78	-93	-75	-96	-78	-93	-75
HE 20				HE40			
MCS0	MCS7	MCS9	MCS11	MCS0	MCS7	MCS9	MCS11
-96	-78	-73	-67	-93	-75	-70	-64

5GHZ I	5GHZ RECEIVE SENSITIVITY (dBm)										
	VH.	T20		VHT40					VHT80		
MCS0	MCS7	MCS8	MCS9	MCS0	MCS7	MCS8	MCS9	MCS0	MCS7	MCS8	MCS9
-98	-80	-77	-	-95	-77	-	-72	-92	-74	-	-69
HE20				HE40				HE80			
MCS0	MCS7	MCS9	MCS11	MCS0	MCS7	MCS9	MCS11	MCS0	MCS7	MCS9	MCS11
-98	-80	-75	-70	-95	-77	-72	-67	-92	-74	-69	-64

2.4GHZ TX POWER TARGET (PER CHAIN)			
Rate	Pout (dBm)		
MCS0 HT20	20		
MCS7 HT20	16		
MCS8 VHT20	15		
MCS9 VHT40	14		
MCS11 HE40	12		

5GHZ TX POWER TARGET (PER CHAIN)			
Rate	Pout (dBm)		
MCS0, VHT20	22		
MCS7, VHT40, VHT80	19		
MCS9, VHT40, VHT80	17		
MCS11, HE20, HE40, HE80	15		

PERFORMANCE AND CAPACITY			
Peak PHY Rates	2.4GHz: 1148 Mbps     5GHz: 2400 Mbps		
Client Capacity	Up to 1024 clients per AP		
SSID	Up to 31 per AP		

RUCKUS RADIO MANAGEMENT				
Antenna Optimization	BeamFlex+     Polarization Diversity with Maximal Ratio Combining (PD-MRC)			
Wi-Fi Channel Management	ChannelFly     Background Scan Based			
Client Density Management	<ul> <li>Adaptive Band Balancing</li> <li>Client Load Balancing</li> <li>Airtime Fairness</li> <li>Airtime-based WLAN Prioritization</li> </ul>			
SmartCast Quality of Service	QoS-based scheduling     Directed Multicast     L2/L3/L4 ACLs			
Mobility	SmartRoam			
Diagnostic Tools	Spectrum Analysis     SpeedFlex			

### Indoor Wi-Fi 6 (802.11ax) Access Point for Ultra-Dense Environments

NETWORKING	
Controller Platform Support	<ul> <li>SmartZone</li> <li>ZoneDirector</li> <li>Unleashed<sup>1</sup></li> <li>Standalone</li> <li>Cloud</li> </ul>
Mesh	SmartMesh <sup>™</sup> wireless meshing technology. Self-healing Mesh
IP	IPv4, IPv6, dual-stack
VLAN	802.1Q (1 per BSSID or dynamic per user based on RADIUS)     VLAN Pooling     Port-based
802.1x	Authenticator & Supplicant
Tunnel	L2TP, GRE, Soft-GRE
Policy Management Tools	<ul> <li>Application Recognition and Control</li> <li>Access Control Lists</li> <li>Device Fingerprinting</li> <li>Rate Limiting</li> </ul>
IoT Capable	Yes

PHYSICAL INTERFACES	
Ethernet	One 2.5Gbps Ethernet port and one 1Gbps Ethernet port  Power over Ethernet (802.3af/at/bt) with Category 5/5e/6 cable  LLDP
USB	1 USB 2.0 port, Type A

PHYSICAL CHARACTERISTICS	
Physical Size	<ul> <li>23.5cm (L), 20.6cm (W), 6.2cm (H)</li> <li>9.3in (L) x 8.1in (W) x 2.4in (H)</li> </ul>
Weight	1.01 kg     2.23 lbs
Mounting	Wall, acoustic ceiling, desk     Secure bracket (sold separately)
Physical Security	Hidden latching mechanism T-bar Torx Bracket (902-0120-0000) Torx screw & padlock (sold separately)
Operating Temperature	• 0°C (32°F) - 50°C (122°F)
Operating Humidity	Up to 95%, non-condensing

POWER <sup>2</sup>					
Power Supply	Operating Characteristics	Max Power Consumption			
802.3af PoE	2.4GHz radio: 2x4, 19dBm per chain     5GHz radio: 2x4, 20dBm per chain     2nd Ethernet port, onboard IoT & USB disabled	PoE: 12.54W			
802.3at PoE+	Full Functionality     2.4GHz radio: 4x4, 20 dBm per chain     5GHz radio: 4x4, 22 dBm per chain     2nd Ethernet Port, onboard IoT & USB Enabled (3W)	PoE+ : 22.34W DC Power: 22.69W			

CERTIFICATIONS AND COMPLIANCE	
Wi-Fi Alliance <sup>3</sup>	<ul> <li>Wi-Fi CERTIFIED<sup>™</sup> a, b, g, n, ac, ax</li> <li>Passpoint<sup>®</sup>, Vantage</li> </ul>
Standards Compliance <sup>4</sup>	• EN 60950-1 Safety
	• EN 60601-1-2 Medical
	EN 61000-4-2/3/5 Immunity
	EN 50121-1 Railway EMC
	EN 50121-4 Railway Immunity
	IEC 61373 Railway Shock & Vibration
	UL 2043 Plenum
	EN 62311 Human Safety/RF Exposure
	WEEE & RoHS
	ISTA 2A Transportation

SOFTWARE AND SERVICES	
Location Based Services	• SPoT
Network Analytics	SmartCell Insight (SCI)
Security and Policy	Cloudpath

ORDERING INFORMATION		
901-R750-XX00	R750 dual-band (5GHz and 2.4GHz concurrent) 802.11ax wireless access point, 4x4:4 streams, adaptive antennas, dual ports, onboard BLE and Zigbee, PoE support. Includes adjustable acoustic drop ceiling bracket. One Ethernet port is 2.5GbE. Does not include power adaptor.	

See RUCKUS price list for country-specific ordering information. Warranty: Sold with a limited lifetime warranty.

For details see: <a href="http://support.ruckuswireless.com/warranty">http://support.ruckuswireless.com/warranty</a>.

 $<sup>^{\</sup>rm 1}$  Refer to Unleashed data sheets for SKU ordering information.

 $<sup>^{2}\ \</sup>mathrm{Max}$  power varies by country setting, band, and MCS rate.

 $<sup>^{\</sup>rm 3}$  For complete list of WFA certifications, please see Wi-Fi Alliance website.

 $<sup>^{\</sup>rm 4}$  For current certification status, please see price list.

### Indoor Wi-Fi 6 (802.11ax) Access Point for Ultra-Dense Environments

OPTIONAL ACCESSORIES	
902-0180-XX00	PoE Injector (60W)
902-1170-XX00	Power Supply (48V, 0.75A, 36W)
902-1180-XX00	Multigigabit PoE injector (2.5/5/10)-BaseT PoE port, 60W
902-0120-0000	Spare, Accessory Mounting Bracket
902-0195-0000	Spare, T-bar ceiling mount kit for mounting to flush frame ceiling

PLEASE NOTE: When ordering Indoor APs, you must specify the destination region by indicating -US, -WW, or -Z2 instead of XX. When ordering PoE injectors or power supplies, you must specify the destination region by indicating -US, -EU, -AU, -BR, -CN, -IN, -JP, -KR, -SA, -UK, or -UN instead of -XX. For access points, -Z2 applies to the following countries: Algeria, Egypt, Israel, Morocco, Tunisia, and Vietnam.

### **About RUCKUS Networks**

RUCKUS Networks builds and delivers purpose-driven networks that perform in the demanding environments of the industries we serve. Together with our network of trusted go-to-market partners, we empower our customers to deliver exceptional experiences to the guests, students, residents, citizens and employees who count on them.

#### www.ruckusnetworks.com

Visit our website or contact your local RUCKUS representative for more information.

© 2022 CommScope, Inc. All rights reserved.

All trademarks identified by ™ or \* are trademarks or registered trademarks in the US and may be registered in other countries. All product names, trademarks and registered trademarks are property of their respective owners. This document is for planning purposes only and is not intended to modify or supplement any specifications or warranties relating to CommScope products or services.

